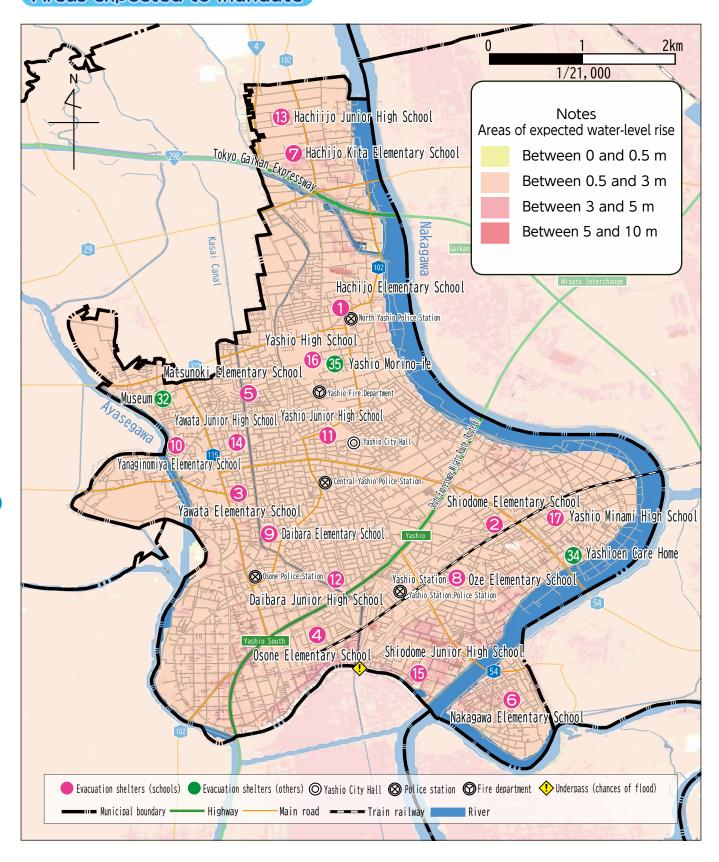
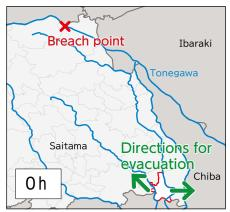
In case of the flooding of Tone-gawa

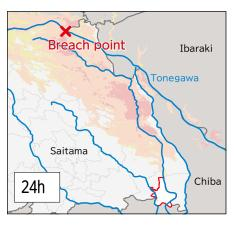
Areas expected to inundate



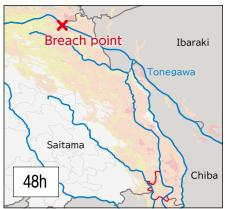
Time lapse after levee breach



Levee breach in the upper stream of Tonegawa.

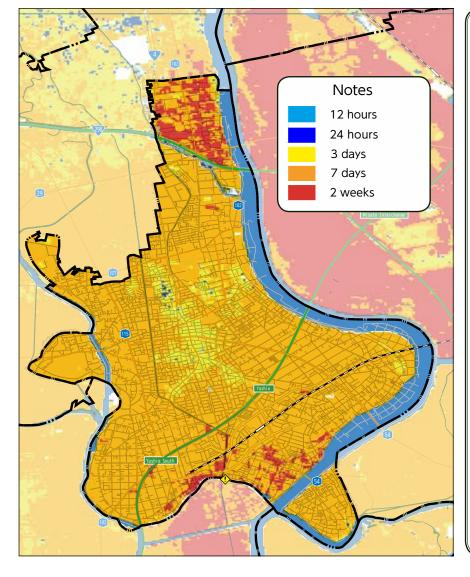


The flood reaches Yashio within 24 hours.



The entire city becomes inundated within 48 hours.

Flood duration



Situation within the city

- Only a few evacuation sites will be available.
- It's essential to begin evacuating as early as possible before the flood causes the halt of public transportation and traffic congestion in the city.
- It's necessary to evacuate toward cities with higher elevations such as Kawaguchi and Matsudo.

